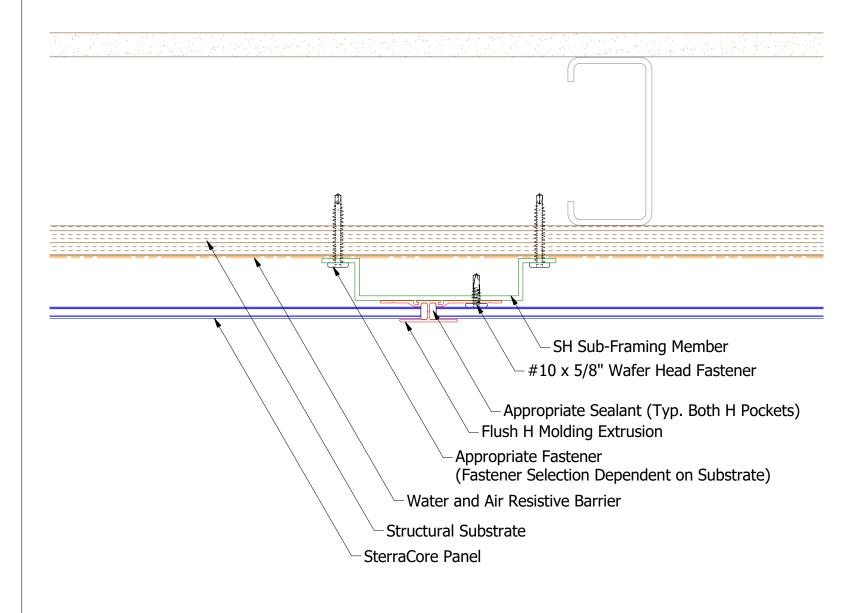
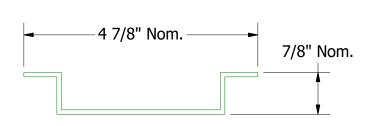
Vertical Panel

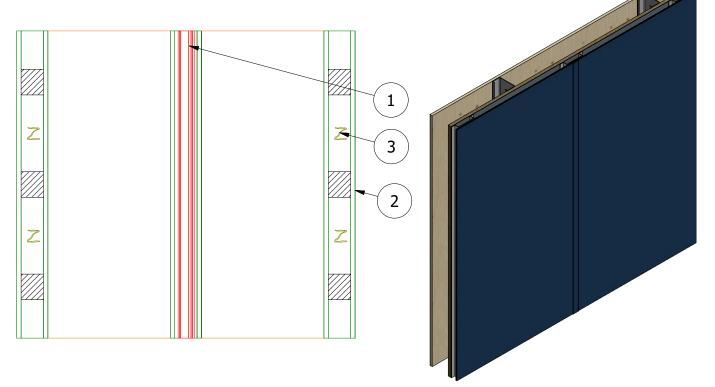




SterraCore Panel

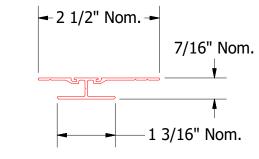
SH Sub-Framing Member (Used for Standard Flush H Molding Extrusion)

Note: Spacing between Panels and Water and Air Resistive Barrier are shown for Clarity.



- (1) Vertical Flush Joint Installed on SH Sub-Framing Member.
- (2) Sub-Framing Member Applied 16" - 24" O.C.
- (3) Panel Adhesive Applied 16" O.C. Vertically and 4" Foam Tape Strips Installed Vertically on Sub-Framing Member. (Refer to Sub-Framing Details)

ATAS INTERNATIONAL, INC



DESCRIPTION OF REVISION

Flush H Molding Extrusion

DATE

610-395-8445 SterraCore Vertical Transition Detail - 1 Piece